1001 NW 111 Avenue • Miami, Florida 33172 Phone: 305.470.5757 • Fax: 305.470.5832



95 Express Monthly Operations Report – September 2016

General

In total, the 95 Express Lanes:

- ✓ Serviced 1,750,255 vehicle trips in September 2016 (approximately 16.8 million trips in 2016 to date), bringing the total since opening (December 5, 2008) to approximately 147.6 million trips.
- ✓ Had estimated monthly toll revenue of \$2.55 million in September 2016 (approximately \$24.6 million in 2016 to date), bringing the total revenue since opening to date to approximately \$149.1 million.

Decreased to a total of 9,053 registered vehicles; resulting in 70,534 toll exempt trips.

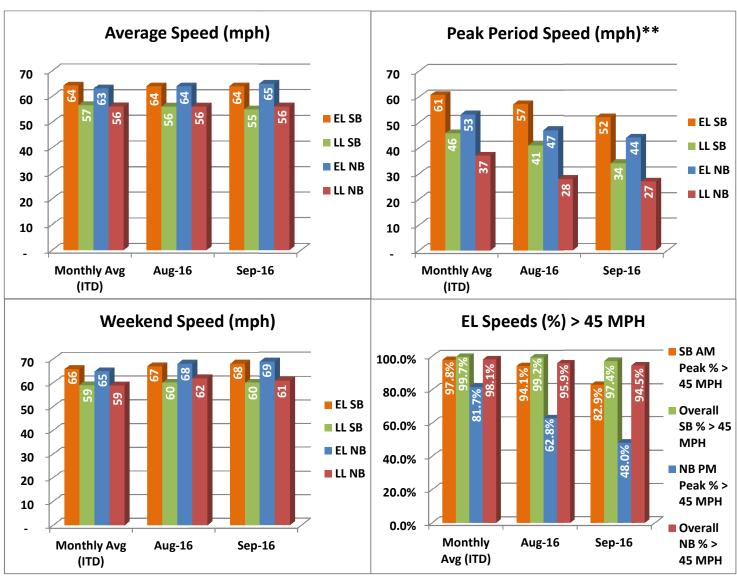
September 2016 Statistics	<u>Southbound</u>				<u>Northbound</u>			
Total Trips	908,333				841,922			
Exempt Trips	36,084				34,450			
Revenue	\$1,050,888				\$1,498,834			
Tolls								
- Range	\$0.00 - \$10.50				\$0.00 - \$10.50			
- Avg. Weekday	\$1.52				\$2.46			
- Avg. Peak Period**	\$2.36				\$6.52			
- Avg. Weekend	\$0.59				\$0.58			
- Avg. Off Peak	\$1.25				\$1.36			
- 85 th Percentile	\$3.00				\$6.25			
Volume (veh)	EL	EL		LL	EL			LL
- Avg. Weekday	33,192		102,909		30,552		1	01,773
- Avg. Peak Period**	8,643			16,061	7,03	4 15		L5,439
Speed (mph)	EL	LL		Δ	EL	LI	L	Δ
- Avg. Overall	64	5!	5	9	65	56	6	9
- Avg. Peak Period**	52	34		18	44	27		17
Operated Above 45 MPH	97.4%				94.5%			
Remained Open to Motorists	91.0%				90.3%			
Closed due to Planned Construction	6.0%				5.9%			
Closed due to Non-recurring Events	3.0%				3.8%			
EL (Express Lanes); LL (Local Lanes); **Peak Period	is defined as	6-9 AN	1 (sou	ıthbound) anı	d 4-7 PM (no	rthboui	nd).	

1001 NW 111 Avenue • Miami, Florida 33172 Phone: 305.470.5757 • Fax: 305.470.5832



Operations/Traffic Statistics - Speed Data

** Peak Period is defined as 6-9 AM (southbound) and 4-7 PM (northbound).



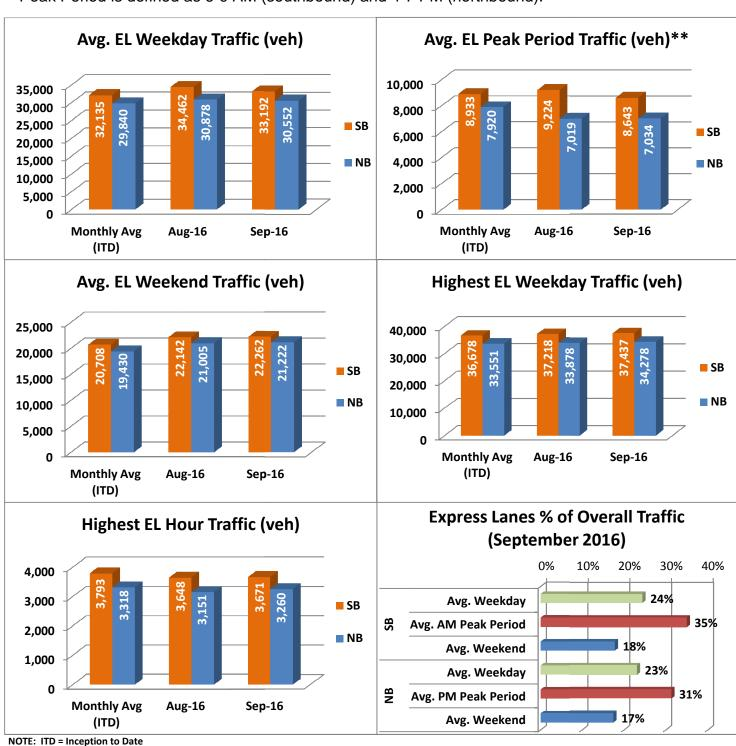
NOTE: ITD = Inception to Date; EL = Express Lanes; LL = Local Lanes

1001 NW 111 Avenue • Miami, Florida 33172 Phone: 305.470.5757 • Fax: 305.470.5832



Operations/Traffic Statistics - Volume Data

** Peak Period is defined as 6-9 AM (southbound) and 4-7 PM (northbound).

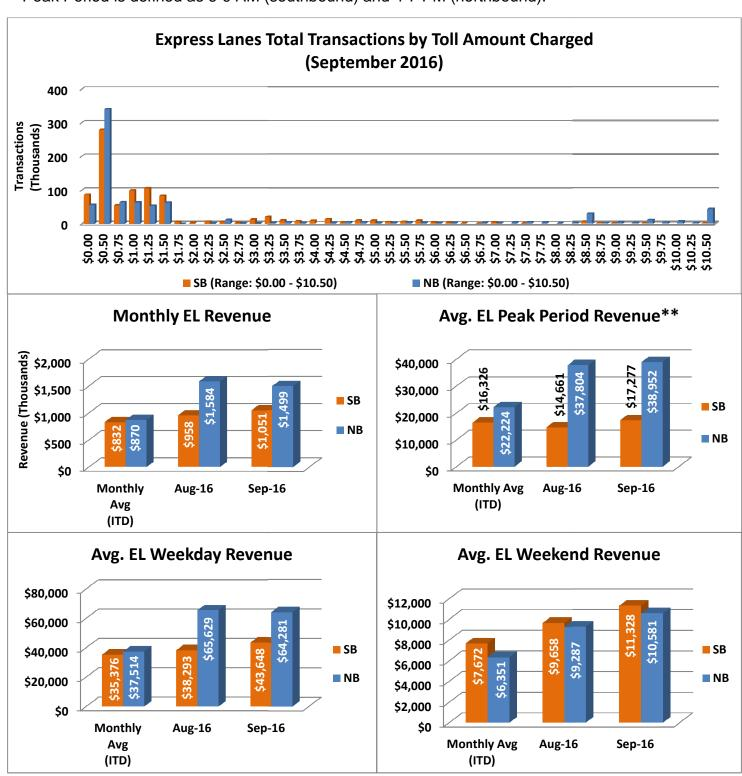


1001 NW 111 Avenue • Miami, Florida 33172 Phone: 305.470.5757 • Fax: 305.470.5832



Revenue/Tolls Statistics

** Peak Period is defined as 6-9 AM (southbound) and 4-7 PM (northbound).



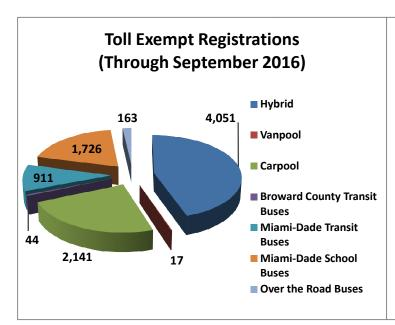
NOTE: ITD = Inception to Date

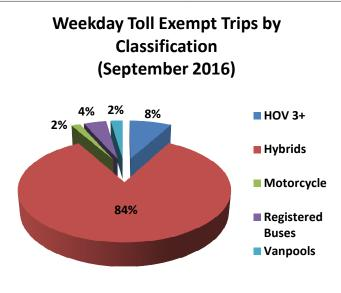
1001 NW 111 Avenue • Miami, Florida 33172 Phone: 305.470.5757 • Fax: 305.470.5832



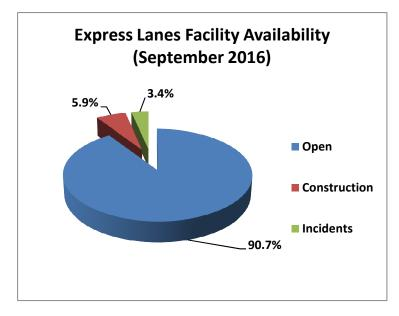
Registrations—Toll Exempt Trips

The total registrations through September 2016 decreased to 9,053. The Weekday Toll Exempt Trips for this month are shown by classification below.





Facility Availability



The entire 95 Express lanes (both directions) were open to motorists 90.7% of the time, while closed 5.9% due to 16 planned construction/ maintenance events (each lasting approximately 5 hours, 20 minutes in duration, on average) and 3.4% due to 143 non-recurring events (each lasting approximately 21 minutes in duration, on average).